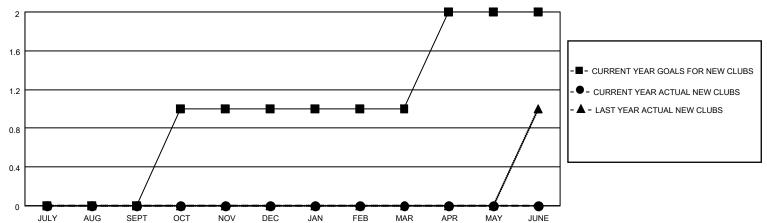
## MONTHLY MEMBERSHIP PROGRESS REPORT

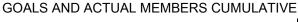
## **LOCATION MICHIGAN**

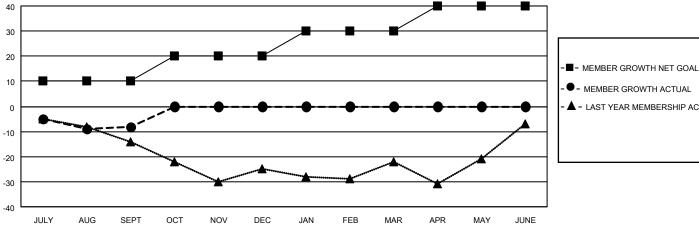
## District 11 B1

Clubs RESULTS FOR 2022-2023				Members RESULTS FOR 2022-2023			
JULY/AUG/SEPT	0	0	1	JULY/AUG/SEPT	10	14	21
OCT/NOV/DEC	1	0	0	OCT/NOV/DEC	10	0	0
JAN/FEB/MAR	0	0	0	JAN/FEB/MAR	10	0	0
APR/MAY/JUNE	1	0	0	APR/MAY/JUNE	10	0	0

## GOALS AND ACTUAL NEW CLUBS CUMULATIVE







- ● - MEMBER GROWTH ACTUAL	
- ▲ - LAST YEAR MEMBERSHIP ACTUAL	

Results as of: 9/30/2022

DROPPED CLUBS: 1	
DROPPED MEMBERS	
DECEASED	4
CLUB CANCELLED	0
OTHER	17
TOTAL	21

4 CLUBS OF 43 ADDED 1 OR	GENDER DISTRIBUTION			
MORE NEW MEMBERS	MALE FEMALE NON BINARY PREFER NOT TO ANSWER	567 (57.68%) 416 (42.32%) 0 (0.00%) 0 (0.00%)		
CLICK HERE FOR CUMULATIVE MEMBERSHIP DATA	TOTAL FAMILY UNIT MEMBERS		180	
	FAMILY MEMBERS PAYING HAL	F DUES	91	